

WELCOME TO TERM THREE: SIXTH CLASS REMOTE LEARNING

MRS REGAN- MRS LAWLOR- MS O'BRIEN
WE HOPE YOU ARE ALL WELL.
WE ARE MISSING THE EXCITEMENT OF OUR CLASSROOMS.

Contact Email: 6thClassTeachers@hollyparkbns.ie



- As you are aware, Thursday 30th April was the day you were supposed to be confirmed. Log onto Foxrock Church webcam on Thursday, (30th April) at 10am https://foxrockparishchallenges.com/home/webcam/ as we have organised a special mention for you. The Creed is on the next slide for you to follow.
- Mass is live on Sundays at 11:30am.

THE CREED:

<u>Fr. Kieran:</u> Together let celebrate our trust in the God who saves us, God the Father, God the Son and God the Holy Spirit, as we pray the Creed together: The Apostle's Creed: adapted from a version by Victor Hoagland, C.P.

Adult: I believe in God, the Father almighty,

Creator of heaven and earth,

Young Person: Everything I see - the earth, the sky, the sea, the stars - are gifts of God to me.

All say: Amen, we believe.

- Adult: and in Jesus Christ, his only Son, our Lord,
- Young Person: And I believe God's greatest gift is Jesus Christ, God's only Son, who came to earth to be my friend and brother forever.

 All say: Amen, we believe.
- Adult: who was conceived by the Holy Spirit, born of the Virgin Mary,
- Young Person: Jesus was born in Bethlehem, long ago; he was born of the Holy Spirit, God's breath, and Mary was his mother. All say: Amen, we believe.
- Adult: suffered under Pontius Pilate, was crucified, died and was buried;
- Young Person: Jesus, so good, was put to death on a cross by Pontius Pilate, a Roman governor, and all seemed lost when he was buried in a tomb, but it wasn't.
- All say: Amen, we believe.

- Adult: he descended into hell; on the third day he rose again from the
 dead; he ascended into heaven, and is seated at the right hand of God
 the Father almighty; from there he will come to judge the living and the
 dead.
- Young Person: I believe God the Father raised Jesus from the dead. On Easter Sunday, his friends saw him alive, and they were filled with joy. God the Father made Jesus the judge of all things. All say: Amen, we believe.
- **Adult:** I believe in the Holy Spirit, the holy catholic Church, the communion of saints, the forgiveness of sins, the resurrection of the body, and life everlasting. Amen.
- Young Person: Yes, the Holy Spirit gives life to me, too, and not only to me, but to all the friends of Jesus, who are his family, the church.

 We follow the successor of the Apostle Peter.


 The Holy Spirit forgives our sins, and gives us the promise of life with God forever. Amen.
- All say: Amen, we believe.

DAILY MORNING WORK

- Master Your Maths
- My Spelling Workbook
- Fuaimeanna agus Focail

Friday

- Master Your Maths Test
- Spellings/Litriú Test: Have someone call out the spellings
- Ensure you do your corrections before moving on to see where you can improve!



- As an ongoing project, design your own newspaper. Work you complete can be added to the newspaper as desired. You can include whatever you like. It does not have to be based on school tasks alone. You can have sections on gardening, politics, sport, music, drama, television, a game, a review, animals, crosswords, word searches, travel, short story...there is no right or wrong!
- Each addition must have a headline, author and a picture- drawn, printed or cut out. Have a look at https://www.twinkl.ie/resources/ks2- writing/ks2-non-fiction/ks2-newspapers for ideas. Remember, it is your paper.
- You may decide to have it online, on PowerPoint or on sheets of paper (any size).
- https://padlet.com/muinteoirmccarthy/3n2gotzdfgvc?fbclid=IwAR2ps3c W2Tq0h9vs8rLaWPYMWU0jcZVmNxkW4QcnLbSTSFZMw-sFcLf-IG0 has a wealth of ideas that you can check out.



Read the poem and identify the rhyming scheme



ENGLISH: WRITING/COMPREHENSION

- Now create your own sound poem. You might like to base it on the sounds in your kitchen, your garden, things you like or do not like to hear. It could even be your favourite sound.
- Don't forget to publish in your newspaper and add illustrations.

Read at Home

- Click on the link below and complete the following pages 16,22,28,32,58,60,68, 79,92,100- one per day.
- https://my.cjfallon.ie/preview/student/4133/3




LÉIGH SA BHAILE

Click on the link below to access your comprehension work. Complete pages 12,19,20,40,43,46,61,62,69,85- one per day.

https://my.cjfallon.ie/preview/student/16889/3



- Scríobh cárta phoist agus seoladh é amach
- Seo sampla:
- Use Léigh sa Bhaile lch 61 for some ideas





- Watch TG4 Cúla4 ar Scoil Monday-Thursday from 10-10:30am. If you miss this, you can get it on Cúla 4 youtube and watch the relevant section for Rang3-Rang6. As always, you don't need to understand every word. Stick with it!
- Log onto https://www.duolingo.com/enroll/ga/en/Learn-lrish to keep your Gaeilge sharp.

GAEILGE: GRAMMAR REVISION

- Twinkl.ie 6th class 'Gaeilge Grammar' has helpful worksheets <a href="https://www.twinkl.ie/resources/reading-comprehension-worksheets-roi-resources-5th-6th-class/reading-comprehension-worksheets-roi-resources-5th-6th-class-gaeilge/reading-comprehension-worksheets-roi-resources-5th-6th-class-gaeilge-grammar
- Interactive online games can be found
 on https://seideansi.ie/an-aimsir-laithreach.php select
 'An Mhumhain' as the canúint
- Remember to keep your learning active by taking a new verb a week in the Briathra Neamhrialta https://www.twinkl.ie/search?term=briathra+neamhrialta

MATHS- WEEK 1

Weight

- -Task: Find 5 unusual items and estimate their weight before weighing.
- -Challenge Yourself: (1) Find the difference between the heaviest and lightest item. (2) Express this difference as a fraction, decimal and percentage of the heaviest weight.
- Figure It Out: Chapter23. Complete all tasks in the chapter
- Bring your new weight skills to life and bake something new as a Friday treat!! Ensure you use your weighing scales. Remember our baking days in Fifth Class...be careful not mix up the salt and flour again!

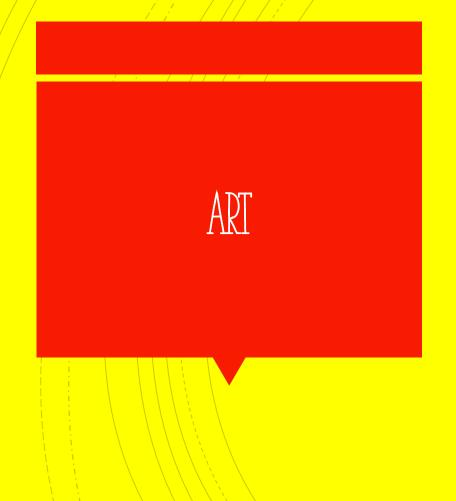
MATHS: WEEK 2

Capacity

- Task: Pour water into an unmarked glass. Try to make it exactly (i) 100mls, (ii) 250mls, (iii) 350mls, (iv) 500mls. Use a marked jug or bottle to check. Repeat and try to be more accurate. See how others at home get on.
- Challenge Yourself: You have a 3 litre and a 5 litre water container, each container has no markings. You also have a running tap. You must use the containers and the tap in such a way as to exactly measure out 4 litres of water. How can you do it?

Answer: https://www.youtube.com/watch?v=ZOyd9X5I5Y

• Figure It Out- Chapter 26: Complete all tasks.





- Create a portrait of someone you know and add a line or two about why you chose them. Add to your newspaper.
- Use the link below to help you get started
- https://www.nationalgallery.ie/art-andartists/exhibitions/past-exhibitions/zurich-young-portraitprize-2019

SESE: SCIENCE

Sound and the Auditory System.

- You will find information you need on the separate sound PowerPoint.
- Small World Geography and Science Book. Read page 87-88. Do activities A and B page 88
- Activity book: Test Yourself page 35. Try to complete without looking at the book. Self-correct to see how well you did.
- How the ear works: https://www.youtube.com/watch?v=q USOQn SZA&feature=youtu.be
- How sound goes to the brain: https://www.youtube.com/watch?v=eQEaiZ2j9oc&feature=youtu.be
- How the ears work: https://www.youtube.com/watch?v=RiVx5Lih 44
- Experiments:

Click the links and investigate the effects of sound

- https://www.twinkl.ie/resource/ui2-sc-112-seeing-sound-with-rice-science-experiment
- https://www.sfi.ie/site-files/primary-science/media/pdfs/col/Sound Insulation Older.pdf



Open the PowerPoint slides below based on Alexander
 Graham Bell and complete the activity on the second link.

https://www.twinkl.ie/resource/t2-h-5289-alexander-graham-bell-information-powerpoint

https://www.twinkl.ie/resource/cfe2-s-21-alexander-graham-bell-fact-file-research-activity-sheet

SESE: GEOGRAPHY

Physical Geography: Africa, Australia and Europe

(Small World Geography and Science Book and Activity Book: Unit 8)

- Read through the chapter and complete the activities (Book and Activity Book)
- Pick one continent and create a holiday brochure encouraging tourists to visit. Include famous landmarks, national parks, tourist attractions, accommodation, flights etc

Here is a link to some examples if you need inspiration

- https://www.twinkl.ie/resource/t2-t-16904-holiday-to-spain-activity-sheet
- https://www.twinkl.ie/resource/t2-e-696-tour-de-france-yorkshireholiday-brochure-writing-activity
- https://www.twinkl.ie/resource/t-t-18930-editable-holiday-brochuretemplate
- > Add to your newspaper
- Continue with your Map Workbook